SENSYLINK Microelectronics

(CT7453) 3-CH Remote and 1-CH Local Temperature Sensor

CT7453 is a 4-channels (3-channels Remote and 1-channel Local) Temperature Sensor with ±1°C Accuracy and SMBus Digital Interface.

It is ideally used in Temperature Sensing and Monitoring Systems, such as Computer, Server and Telecom Equipment System etc.



1. Description

The CT7453 is a high accuracy, low cost, System Management Bus (SMBus) temperature sensor. Advanced features such as Beta Compensation (to support CPU diodes requiring the BJT/transistor model) and automatic diode type detection combine to provide a robust solution for complex environmental monitoring applications.

The CT7453 monitors four temperature channels (3-CH remote and one local), providing ±1°C accuracy for both remote and local diode temperatures.

Compensation Beta eliminates temperature errors caused by low, variable beta transistors common in today's fine geometry processors. The automatic beta detection feature monitors the remote diode/transistor and determines optimum sensor settings for accurate temperature measurements, regardless of processor technology. This frees the user from providing unique configurations for each temperature monitoring application. These advanced ±1°C measurement features, plus accuracy, provide a low-cost, highly flexible accurate solution for critical temperature monitoring applications.

2. Features

- Programmable SMBus Address
- Support for Diodes requiring the BJT/Transistor: Supports advanced process substrate thermal diodes such as CPU, GPU and FPGACPU thermal diodes
- Digital Interface Compatible with SMBus and I2C
- Support SMBus Alert Response Address (ARA)
- Support Packet Error Checking (PEC)
- Pin Compatible with EMC1464
- Up to 3 Remote Temperature Monitors: ±1°C max accuracy (20°C < T_{DIODE} < 110°C)
- supports up to 2.2 nF diode filter capacitor
- Local Temperature Monitor: 0.0625°C resolution
- Programmable Temperature Limits for:
 ALERT: 85°C default high limit and 0°C default low limit

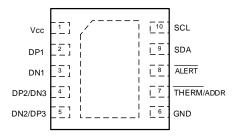
THERM: 85°C default

- Lead-Free RoHS Compliant Packages
- Available Package: DFN3x3-10, MSOP-10 package

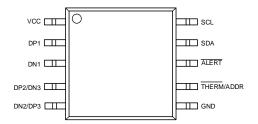
3. Applications

- Computer (Desktop & Notebook)
- Server
- Telecom Equipment, Embedded applications

4. Pin Configurations (Top View)



DFN3X3-10(Package code DN)



MSOP-10(Package Code MM)



5. Typical Application

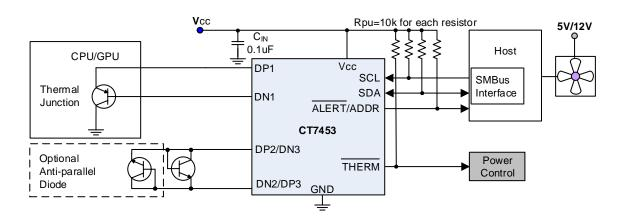


Figure 1 Typical Application of CT7453

6. Pin Descriptions

PIN No	PIN Name	Description				
1	V _{cc}	Power supply input pin, using 0.1uF low ESR ceramic capacitor to ground				
2	DP1	Remote channel 1 positive input pin, it could be positive node of diodes, or BJT transis (diode-connected mode). It is recommended to use bypass capacitor (Cd = 100pF) pi serial resistor (Rs =50 ohm) to remove noise between DP1 and DN1 pin.				
3	DN1	Remote channel 1 negative input pin, it could be negative node of diodes, or BJT transiste (diode-connected mode). It is recommended to use bypass capacitor (Cd = 100pF) pluserial resistor (Rs =50ohm) to remove noise between DP1 and DN1 pin.				
4	DP2/DN3	Remote channel 2 positive input pin, it could be positive node of diodes (or Remote channel 3 negative input pin, it could be negative node of diodes), or BJT transistor (diode-connected mode). It is recommended to use bypass capacitor (Cd = 100pF) plus serial resistor (Rs =50 ohm) to remove noise between DP2 and DN2 pin.				
5	DN2/DP3	Remote channel 2 negative input pin, it could be negative node of diodes (or Remote channel 3 positive input pin, it could be positive node of diodes), or BJT transistor (diodeconnected mode). It is recommended to use bypass capacitor (Cd = 100pF) plus serial resistor (Rs =50ohm) to remove noise between DP2 and DN2 pin.				
6	GND	Ground pin.				
7	THERM	Thermal output pin, open drain with active low. Need a pull-up resistor to Vcc. If the measured temperature exceeds THERM-limit (programmable by user), this pin will be activated. This pin can be used to control fan on/off.				
8	ALERT/ADDR	Alert output pin, open drain with active low. Need a pull-up resistor to Vcc. If the measured temperature drops below the low-limit or exceeds high-limit, this pin will be activated.				
		ADDR Selects SMBus address based on pull-up resistor.				
9	SDA	Digital interface data input and output pin, need a pull-up resistor to Vcc in application.				
10	SCL	Digital interface clock input pin, need a pull-up resistor to Vcc in application.				



7. Function Block

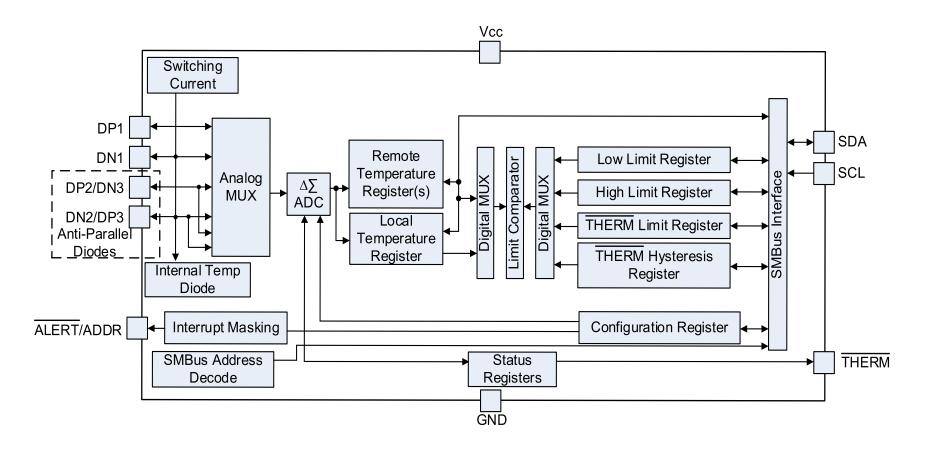
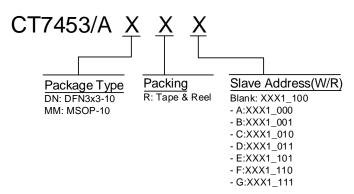


Figure 2 CT7453 Functional Block

May.2022 Ver.0.1 SENSYLINK Microelectronics Co., LTD 7



8. Ordering Information



Order PN	Slave Address(W/R) [3]	Accuracy	Green ^[1]	Package	Marking ID ^[2]	Packing	MPQ	Operation Temperature
CT7453DNR	0x98/0x99	±1ºC	Halogen free	DFN3x3-10	SAEH YWWAXX	Tape & Reel	3,000	-40°C ~+125°C
CT7453ADNR	XXX1_100	±1°C	Halogen free	DFN3x3-10	SAES YWWAXX	Tape & Reel	3,000	-40°C ~+125°C
CT7453ADNR-A	XXX1_000	±1°C	Halogen free	DFN3x3-10	SAEA YWWAXX	Tape & Reel	3,000	-40°C ~+125°C
CT7453ADNR-B	XXX1_001	±1°C	Halogen free	DFN3x3-10	SAEB YWWAXX	Tape & Reel	3,000	-40°C ~+125°C
CT7453ADNR-C	XXX1_010	±1°C	Halogen free	DFN3x3-10	SAEC YWWAXX	Tape & Reel	3,000	-40°C ~+125°C
CT7453ADNR-D	XXX1_011	±1°C	Halogen free	DFN3x3-10	SAED YWWAXX	Tape & Reel	3,000	-40°C ~+125°C
CT7453ADNR-E	XXX1_101	±1°C	Halogen free	DFN3x3-10	SAEE YWWAXX	Tape & Reel	3,000	-40°C ~+125°C
CT7453ADNR-F	XXX1_110	±1°C	Halogen free	DFN3x3-10	SAEF YWWAXX	Tape & Reel	3,000	-40°C ~+125°C
CT7453ADNR-G	XXX1_111	±1°C	Halogen free	DFN3x3-10	SAEG YWWAXX	Tape & Reel	3,000	-40°C ~+125°C
CT7453MMR	0x98/0x99	±1°C	Halogen free	MSOP-10	SAFH YWWAXX	Tape & Reel	3,000	-40°C ~+125°C
CT7453AMMR	XXX1_100	±1°C	Halogen free	MSOP-10	SAFS YWWAXX	Tape & Reel	3,000	-40°C ~+125°C
CT7453AMMR-A	XXX1_000	±1°C	Halogen free	MSOP-10	SAFA YWWAXX	Tape & Reel	3,000	-40°C ~+125°C
CT7453AMMR-B	XXX1_001	±1°C	Halogen free	MSOP-10	SAFB YWWAXX	Tape & Reel	3,000	-40°C ~+125°C
CT7453AMMR-C	XXX1_010	±1°C	Halogen free	MSOP-10	SAFC YWWAXX	Tape & Reel	3,000	-40°C ~+125°C
CT7453AMMR-D	XXX1_011	±1°C	Halogen free	MSOP-10	SAFD YWWAXX	Tape & Reel	3,000	-40°C ~+125°C
CT7453AMMR-E	XXX1_101	±1°C	Halogen free	MSOP-10	SAFE YWWAXX	Tape & Reel	3,000	-40°C ~+125°C
CT7453AMMR-F	XXX1_110	±1°C	Halogen free	MSOP-10	SAFF YWWAXX	Tape & Reel	3,000	-40°C ~+125°C
CT7453AMMR-G	XXX1_111	±1°C	Halogen free	MSOP-10	SAFG YWWAXX	Tape & Reel	3,000	-40°C ~+125°C

Note1:

ALERT /ADDR pin. For specific I2C address, please refer to 1.6 Slave Address.

^{[1].} Based on ROHS Y2012 spec, Halogen free covers lead free. So most package types Sensylink offers only states halogen free, instead of lead free.

^{[2].} Marking ID includes 2 rows of characters. In general, the 1st row of characters are part number, and the 2nd row of characters are date code plus production information.

^{[3].}For CT7453A, Slave Address high 3bit is XXX, which means that the address of I2C is determined by the external pull-up resistance of





SENSYLINK Microelectronics Inc.

www.sensylink.com

IMPORTANT NOTICE

SENSYLINK Microelectronics Inc. reserves the right to make modifications, enhancements, improvements, corrections or other changes without further notice to this document and any product described herein or to discontinue any product or service. Customers should obtain the latest relevant information before placing orders and should verify the latest and complete information. SENSYLINK Microelectronics does not assume any responsibility for use of any product, nor does SENSYLINK Microelectronics any liability arising out of the application or use of this document or any product or circuit described herein. SENSYLINK Microelectronics assumes no liability for applications assistance or the design of Customers' products. Customers are responsible for their products and applications using SENSYLINK Microelectronics components. SENSYLINK Microelectronics does not convey any license under its patent or trademark rights nor the other rights.

SENSYLINK Microelectronics Inc. © 2015 - 2023.